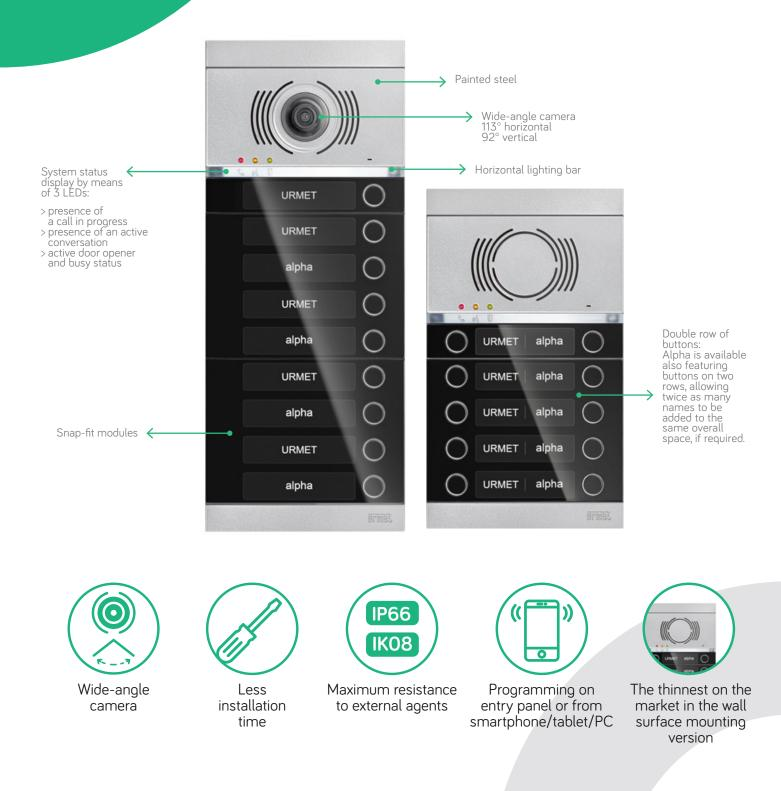
□]

VIDEO ENTRY SYSTEM

a:pha

A new line of modular entry panels for 2Voice and IPerCom systems, quick to install and easy to program.

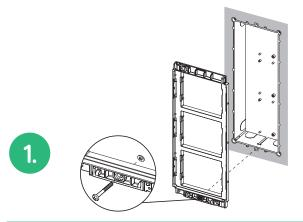




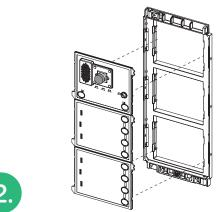


Assembly in a few steps

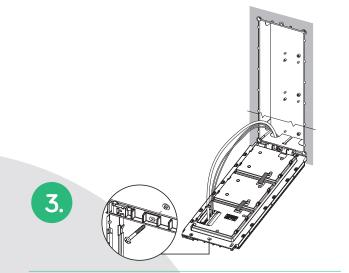
The assembly requires minimal tools, used only for fixing the wall frame and connecting the **2Voice or IPerCom column** and the electric lock. All the other components of Alpha entry panels are designed for a **snap-fit assembly**, while the connections among modules are carried out using the pre-wired flat cables supplied.



Using the screw supplied with the product, fix the lower part and the module holder wall frame, on the flush-mounting box on the wall.



Then insert the various snap-fit modules on the wall frame and connect them together using the supplied flat cables.



Connect the two wires of the 2Voice or IPerCom riser and those of the electric lock, fixing all with the other screw on the wall frame upper side.

urme



Complete the installation by fitting the design front plates and the upper and lower heads.

aipha



Easy programming (for 2voice systems)

To make configuration as easy as possible, Alpha entry panels feature **two levels** of programming: **basic and advanced**.

Basic programming

for 2voice **single-staircase** systems with up to **2 main** and **2 secondary entry panels**: it is carried out directly on the audio or audio/ video module using the on-board buttons.

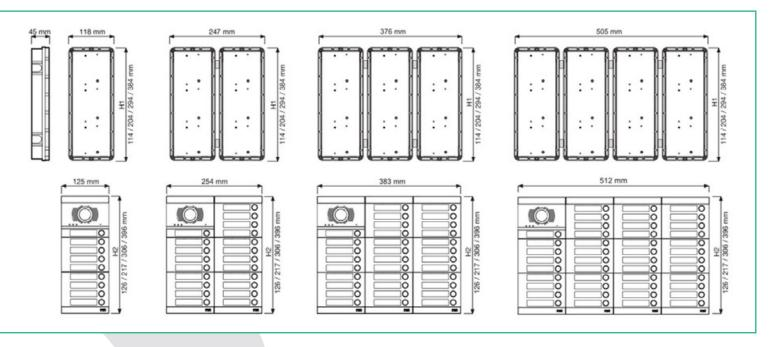
Advanced programming

for all the other system types: it is carried out by means of **smartphone/ tablet/pc** with a WiFi Direct connection and without the need for any specific software; a normal browser is sufficient and **no Internet connection is required**.





DIMENSIONS



urmet

URMET S.p.A. | Via Bologna, 188/C | 10154 TORINO (ITALY) Tel. +39 011.24.00.000 www.urmet.com | info@urmet.com

a<mark>:</mark>pha